
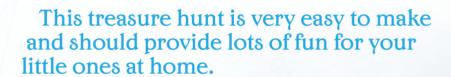
Tinker Bell and the Secret of the Wings Treasure Hunt

Send your little fairies on a magical journey to find Periwinkle with the help of some Disney fairy friends!







Simply follow the instructions below to create a set of clues to leave around your house and lead them to a magical surprise.


Instructions:

- 1. Print the following pages single-sided and cut out the coloured baubles.
- 2. Pair the matching baubles to eachother, so there is a fairy on one side and a clue on the other.
- 3. Once you have your 7 baubles, they are ready to be hidden around the house:
- Clue 1 Tinker Bell is the starting clue!
- Clue 2 Vidia should be placed near the washing machine
- Clue 3 Rosetta can be laid in the fruit bowl (or where fruit is kept)
- Clue 4 You can stick Silvermist on the shower
- Clue 5 Fawn can go near the TV
- Clue 6 Iridessa should be put next to the bedside light
- Clue 7 Periwinkle can go on/in the freezer

The treasure hunt begins with the Tinker Bell bauble, which you should hand to your child. The riddle on the back will lead to the location where the next fairy and clue can be found.

The treasure hunt ends with Periwinkle! To reward your little one, print off the secret note and fairy pouch and put a message and/or some sweets inside.

Once you have completed the hunt you can turn your Disney Fairy clues into Christmas decorations, just make a hole in them and use string or ribbon to tie them to your Christmas tree!





TINKER BELL is adventurous, inventive and fun loving. She is the fairy we all know and love!

CLUE: This thing gives your clothes a whirly, twirly ride and goes around really fast.

PERIWINKLE

TINKERBELL



VIDIA is a Fast Flying Fairy who can create winds and breezes.

CLUE: These are good for you and make a lovely snack. You should eat 5 a day of these!



ROSETTA the Garden Fairy helps flowers bloom, fruits ripen and plant seeds.

CLUE: A place where water falls down like rain, after it falls on you it goes down the drain.

BE

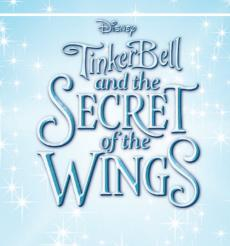
ROSETTA



SILVERMIST the Water Fairy is sweet and silly and always ready to help a fairy friend in need.

CLUE: Here you watch cartoons and shows which take you to faraway places.

SILVERMIST





FAWN the Animal Fairy is a rough-and-tumble tomboy and she helps animals.

CLUE: This thing is next to your bed and helps you to see at night!

SOMEWHERE



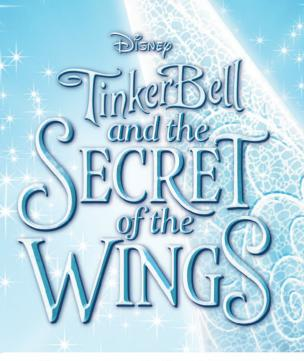
IRIDESSA is a Light Fairy who is always warm and she creates rainbows.

CLUE: Put the baubles in order and read the big word on each one to reveal the final clue.

FREEZING

IRIDESSA





Secret of the Wings Fairy Pouch

Instructions for envelope:

- 1. Print the template and cut out.
- 2. Make all folds along the dashed lines.
- 3. Place Periwinkle, a secret note or the cinema voucher and some sweets in the pouch.
 - 4. When finished place with the last Disney Fairy clue next to the freezer!

For successfully helping Tinker Bell find her long lost sister
Periwinkle, we are going to see the new Tinker Bell movie

Tinker Bell & the Secret of the Wings

in the cinema.

Love xxx





In Cinemas

14th December

SECIFIED STATES